2020 POST-ELECTION DATA REPORT

(Data & stats are from the General Election unless noted)

Democratic

Republican

Libertarian

Unaffiliated

Other Parties

61%

of eligible

17-year-olds

who voted

in the

Presidential

Primary

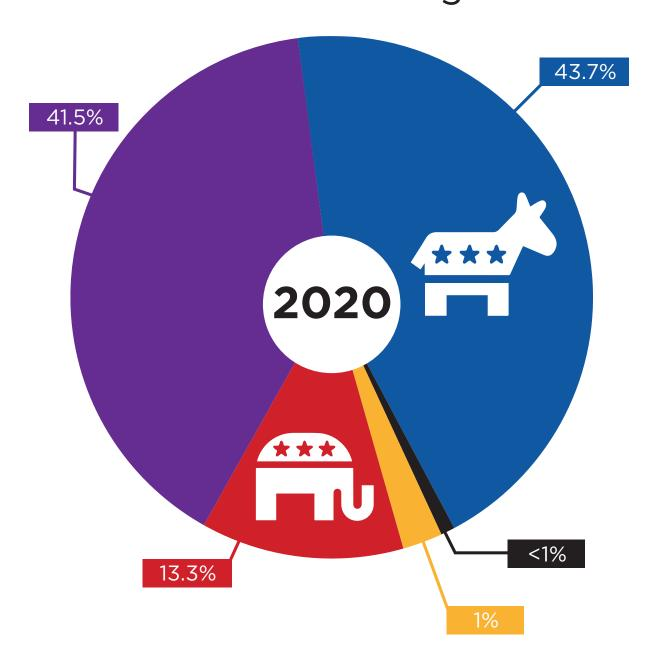
90.1%

3 ELECTIONS IN 1 YEAR!

Total counted ballots for 3 elections: 463,867

VOTER REGISTRATION

Total Number of Active Eligible Voters: 230,721



STAFFING THE ELECTION **Applicants**

Temporary Election Judges &

Student Judges

County Employee Ambassadors

CONDUCTING

the election

People who worked on Election Day

Workers Hired for the Election



Boulder

BOULDER COUNT

ELECTIONS

CONNECT

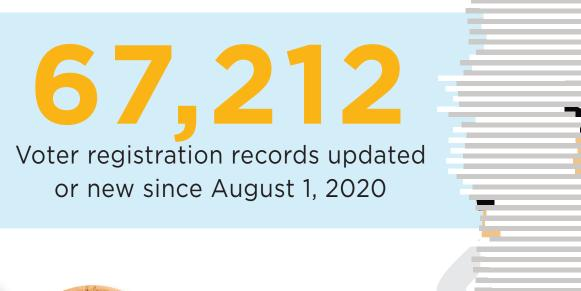
ENGAGE

VOTE

Ballot Track Users: 142,295

DIRTY SOCK

Grossest thing we found in a ballot drop box!







106.8 miles of ballots scanned (for 3 elections)

4,782

Number of Colorado county ballots dropped in Boulder County boxes from 43 different counties

VOTER TURNOUT BY AGE

54.9%

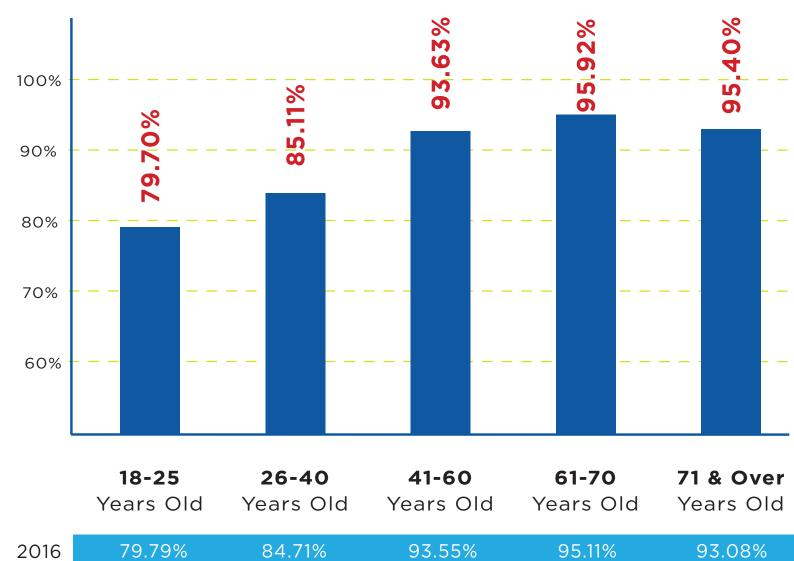
63.3%

VOTER TURNOUT*

General

June Primary

Presidential Primary



24 **HOUR** BALLOT **DROP BOX**



Total Ballots Counted: 208,445 Voted a Mail Ballot: 94.9% Voted at a Vote Center: 5.1%

Total number of in-person voting locations: 20

Number of people who voted in-person on Election Day: 4,508

Mail ballot voters who used a 24-Hour Drop Box: 81%

Of those who voted, 79% voted or returned their ballot by the Friday before Election Day!

VOTER COMMUNICATION

Voter Email Program

4 Action Emails Sent 289,033 Total Individual Emails Sent 39% Average Open Rate

GENERAL ELECTION SOCIAL MEDIA**



MOST POPULAR TWEET

199 Likes, 68 Retweets, 48,960 Impressions! **Topic:** Ballot pick-up / voting assistance for #CalWoodFire & #LefthandCanyonFire areas.



41 Posts

MOST POPULAR POST

43 Shares, 217 Likes, Loves & Wows! **Topic:** Voter turnout / ballot return stats on November 1



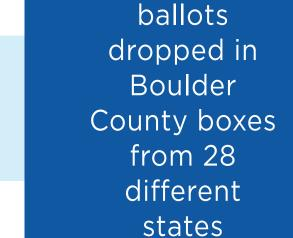
18 Posts + Stories!

MOST POPULAR POST

37 Likes, 35 Shares, 31 Profile Visits, and 10 New Followers!

Topic: Voter turnout / ballot return stats

on November 1



294

Number of

out-of-state

* Calculated from active voters

** Defined as Sept 1 - Nov 3

